# 90 cm, DUAL COMPARTMENT WINE CELLAR, 1T Model BUILT-IN



**INTEGRATED® SERIE** 





#### **FEATURES**

- Made in Italy.
- Aisi 304 stainless steel body.
- Stainless steel interior finish
- Antibacterial stainless steel interior.
- Provent ventilation system encourages uniform distribution of cold air in all fridge compartments by laterally circulation air.
- Equilance: dual movemenet patented hinge with self balancing movement ensures stability and resistance.
- Optiview: multi LED light array (top and side interior) provides brilliant illumination to the entire interior.
- Smart touch TFT display
- Acoustic and visual signals
- Total no frost 100% automatic system
- Isulated variavle speed compressors manteins precision temperature control with low vibration.
- Sabbath mode
- Front and rear adjustable feet up to 25 mm.
- Three indipendent climatic zone.
- Deep capacity within a standard depth is achieved by a side mounted evaporators, wich leaves grater interior space.
- Full range of models and configurations (45, 60, 75 and 90 cm). Can easily be combined and configured with other Fhiaba fridge, freezer, wine cellar models to fit your kitchen needs.
- Triple-pane, bronzed glass door guarantees maximun protection from harmful UV light rays.
- Soft close mechanisms on every oak wine rack.
- Humidity control

GENERAL PROPERTIES			
Reversible door	NO		
Equilance	YES		
SoftClosing Runner	YES		
Low vibration	YES		
Optieview (LED light spots)	YES		
Shelves	9		
Slide-out shelves	YES		
Type of shelves	WOOD		
Door Bins			
Fridge drawers type			
Fresco/LowTemp Drawers			
Bottom drawers	1		
Full Extension shelves 90° door opening	YES		
Full Extension drawers 90° door opening	NO NO		
Defrost Process	AUTOMATIC		
Ice maker with water filter	NO NO		
Door Open Alarms	YES		
Humidity control	YES		
Active carbon filter	YES		
Air filter control	NO		
Shopping Fridge	NO NO		
Shopping Freezer	NO		
Power Failure Function	YES		

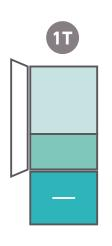
## 90 cm, DUAL COMPARTMENT WINE CELLAR, 1T Model



**INTEGRATED® SERIE** 

## **PRODUCT DETAIL**





## 1D | 1BD | 3M

D = door BD = drawer

**M** = separate microclimates

Filaba

CAPACITY	
Volume Compartment 1 (L)	247
Volume Compartment 2 (L)	128
Volume Compartment 3 (L)	131
Total Net Volume (L)	506
Total Gross Volume (L)	525
Compartment 1 / Upper wine cellar capacity (bottles)	72
Compartment 2 / Lower wine cellar capacity (bottles)	36
Compartment 3 / Bottom wine cellar capacity (bottles)	- 111111

TECHNICAL DETAILS	
Absorbed power (W)	
Total absorbed current (A)	1.23
Voltage (V)	220-240V
Frequency (Hz)	50-60 Hz
Power Cord Length (mm)	2
Plug Type	Schuko 16A
Climatic class	SN/T
Noise level (dB)	41
Refrigerant (gas)	R600a
Water connection / female attachment	-
	*-

EFFICIENCY	
New Energy Label class	G
Energy consumption (kWh/year)	194
DIMENSIONS & WEIGHT	
Height of the product (closed weels) (mm)	2050
Adjustable feet height (mm)	25
Width of the product (mm)	899
Depth of Product without handle (mm)	610
Wall cavity height (mm)	2064
Wall cavity width (mm)	900
Wall cavity depth (mm)	650
Net Weight (kg)	187
Gross Weight (kg)	208
TEMPERATURE RANGES	
Climatic compartments	3
Compartment 1 / Upper temperature (°C)	from 4 to 18
Compartment 2 / Middle temperature (°C)	from 4 to 18
Low temp zone	NO
Compartment 3 / Low temperature (°C)	from 4 to 18
Dual zone	NO

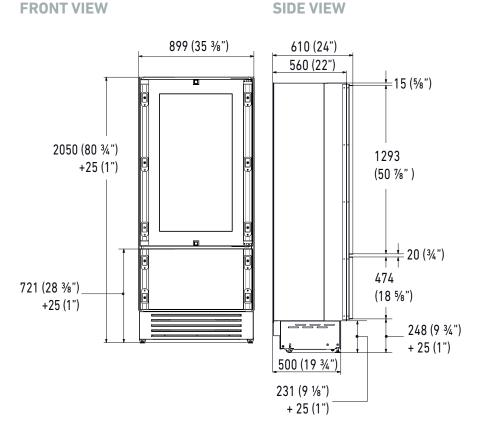
## 90 cm, DUAL COMPARTMENT WINE CELLAR, 1T Model

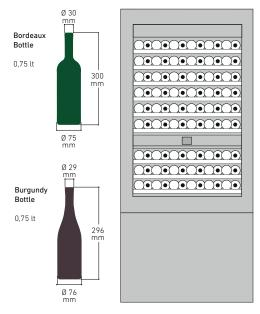


**INTEGRATED® SERIE** 

## PRODUCT SPECIFICATIONS AND DIMENSIONS

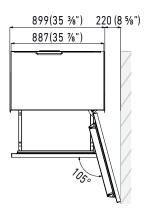
PRODUCT SPECIFICATIONS AND DIMENSIONS



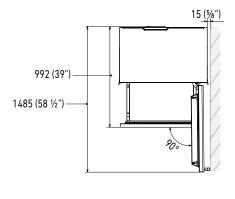


Finalia

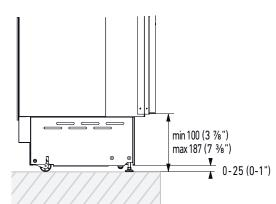
### TOP VIEW, HINGE 105°



## TOP VIEW, HINGE 90°



#### **PLINTH SIZE**





For installation specifications, please consult with Fhiaba. For optimum installation, we recommend using the actual product as the best guide.

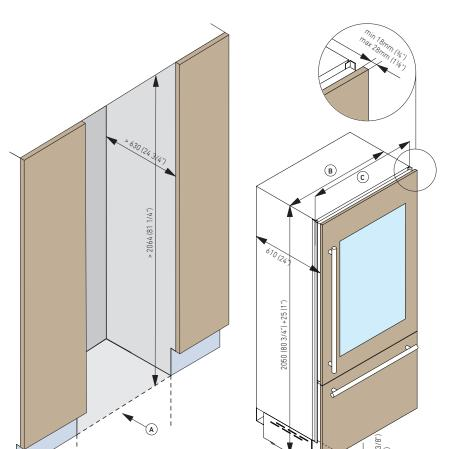


Based on the adjustment of the feet and the height of the panel from the floor, the customer defines the perforated plinth to be installed on the equipment.



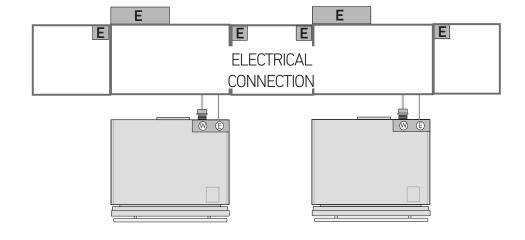


## **NICHE SPECIFICATIONS AND DIMENSIONS**



TECHNICAL DATA	
Niche Width <b>A</b> (mm)	900
Unit Width <b>B</b> (mm)	887
Unit Width with lateral frames <b>C</b> (mm)	899

### **Electrical and Water connection**



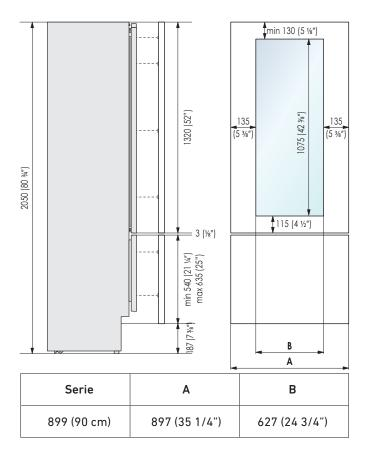
Fhaba





**INTEGRATED® SERIE** 

### **CUSTOM PANELS INFORMATION**





#### **Integrated Panel Recommendations**

Panels with thickness ranging between 18 mm and 28 mm. Door panels with weight max of 23 kg and drawer panels with weight max of 11 kg. Provide installation of decorative panels during installation of the unit.



For installation specifications, please consult with Fhiaba. For optimum installation, we recommend using the actual product as the best guide.

Filaba

## 90 cm, DUAL COMPARTMENT WINE CELLAR, 1T Model

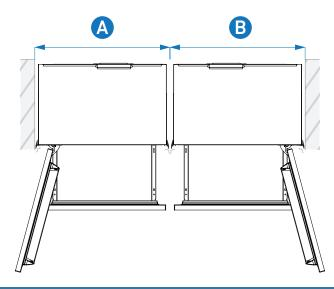
#### **BUILT-IN**

**INTEGRATED® SERIE** 

#### INSTALLATION INFORMATION

# Fhala

#### Niche dimensions for combined installation



			Α		
	unit size	45	60	75	90
	45	90 cm	105 cm	120 cm	135 cm
В	60	105 cm	120 cm	135 cm	150 cm
	75	120 cm	135 cm	150 cm	165 cm
	90	135 cm	150 cm	165 cm	180 cm

#### **ACCESSORIES**

- Stainless steel sides panels
- Glass door
- Joining kit
- Stainless steel tubolar handless 30mm
- Stainless steel tubolar handless 18mm
- Stainless steel panels
- Stainless steel portal for freestanding
- Extra lenght anti-tipping kit
- Anticondensation kit
- Cleaning kit
- Active carbon filter
- FLD Fhiaba Link Device
- Front ventilation kit

- 90° Door stop
- Push / pull opening
- Wine kit
- Cheese drawer
- Set of knives
- Bottle trap
- Sigar drawer
- Beverage drawer
- Beverage shelf
- Beverage removable shelf



For installation specifications, please consult with Fhiaba. For optimum installation, we recommend using the actual product as the best guide.

