S7490HWT3 75 cm, DUAL COMPARTMENT WINE CELLAR, 0H Model BUILT-IN INTEGRATED® SERIE





FEATURES

- Made in Italy.
- Aisi 304 stainless steel body.
- Stainless steel interior finish
- Antibacterial stainless steel interior.
- Provent ventilation system encourages uniform distribution of cold air in all fridge compartments by laterally circulation air.
- Equilance: dual movemenet patented hinge with self balancing movement ensures stability and resistance.
- Optiview: multi LED light array (top and side interior) provides brilliant illumination to the entire interior.
- Smart touch TFT display
- Acoustic and visual signals
- Total no frost 100% automatic system
- Isulated variavle speed compressors manteins precision temperature control with low vibration.
- Sabbath mode
- Front and rear adjustable feet up to 25 mm.
- Two indipendent climatic zone.
- Deep capacity within a standard depth is achieved by a side mounted evaporators, wich leaves grater interior space.
- Full range of models and configurations (45, 60, 75 and 90 cm). Can easily be combined and configured with other Fhiaba fridge, freezer, wine cellar models to fit your kitchen needs.
- Triple-pane, bronzed glass door guarantees maximun protection from harmful UV light rays.
- Soft close mechanisms on every oak wine rack.
- Humidity control



GENERAL	PROPERTIES

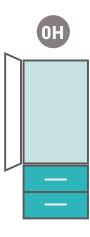
Reversible door	NO	
Equilance	YES	
SoftClosing Runner	NO	
Low vibration	YES	
Optieview (LED light spots)	YES	
Shelves	9	
Slide-out shelves	YES	
Type of shelves	WOOD	
Door Bins		
Fridge drawers type		
Fresco/LowTemp Drawers		
Bottom drawers	2	
Full Extension shelves 90° door opening	YES	
Full Extension drawers 90° door opening	NO	
Defrost Process	AUTOMATIC	
Ice maker with water filter	NO	
Door Open Alarms	YES	
Humidity control	YES	
Active carbon filter	YES	
Air filter control	NO	
Shopping Fridge	NO	
Shopping Freezer	YES	
Power Failure Function	YES	

75 cm, DUAL COMPARTMENT WINE CELLAR, 0H Model BUILT-IN



INTEGRATED® SERIE PRODUCT DETAIL





[.]1D | 2BD | 2M

D = door BD = drawer M = separate microclimates

283
134
416
430
81
-

TECHNICAL DETAILS

Absorbed power (W)		
Total absorbed current (A)	1.1	
Voltage (V)	220-240V	
Frequency (Hz)	50-60 Hz	
Power Cord Length (mm)	2	
Ріид Туре	Schuko 16A	
Climatic class	SN/T	
Noise level (dB)	41	
Refrigerant (gas)	R600a	
Water connection / female attachment	-	

EFFICIENCY		
New Energy Label class	G	
Energy consumption (kWh/year)	183	
DIMENSIONS & WEIGHT		
Height of the product (closed weels) (mm)	2050	
Adjustable feet height (mm)	25	
Width of the product (mm)	749	
Depth of Product without handle (mm)	610	
Wall cavity height (mm)	2064	
Wall cavity width (mm)	750	
Wall cavity depth (mm)	650	
Net Weight (kg)	167	
Gross Weight (kg)	188	
TEMPERATURE RANGES		
Climatic compartments	2	
Compartment 1 / Upper temperature (°C)	from 2 to 8	
Compartment 2 / Middle temperature (°C)		
Low temp zone	YES	
Compartment 3 / Low temperature (°C)	from -15 to -22	
Dual zone	YES	



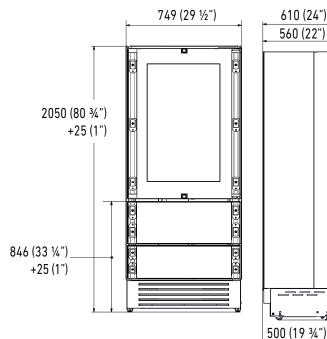
75 cm, DUAL COMPARTMENT WINE CELLAR, 0H Model BUILT-IN

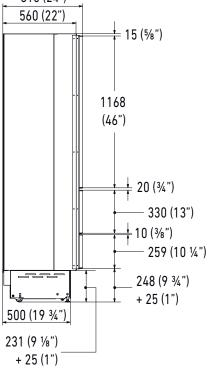
INTEGRATED® SERIE


PRODUCT SPECIFICATIONS AND DIMENSIONS


FRONT VIEW

SIDE VIEW

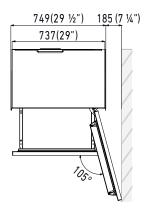




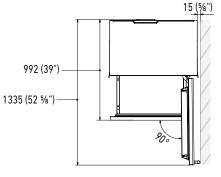




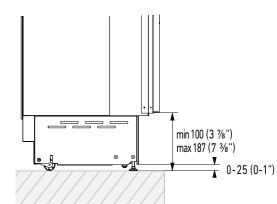
TOP VIEW, HINGE 105°

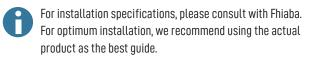


TOP VIEW, HINGE 90°



PLINTH SIZE







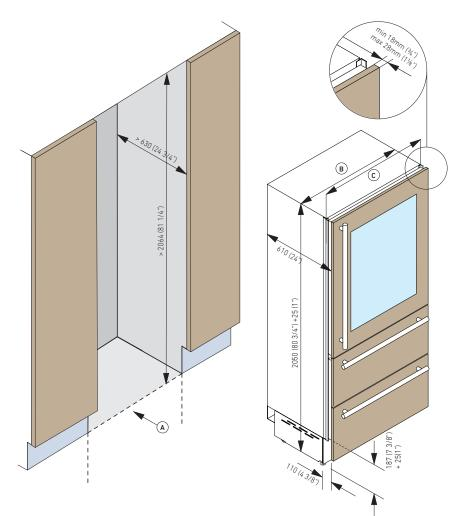
Based on the adjustment of the feet and the height of the panel from the floor, the customer defines the perforated plinth to be installed on the equipment.

75 cm, DUAL COMPARTMENT WINE CELLAR, 0H Model BUILT-IN



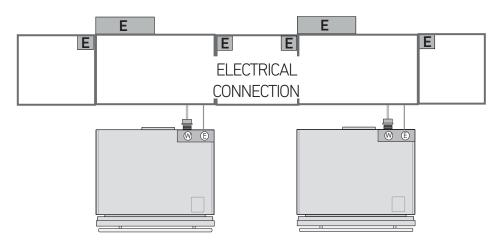
INTEGRATED[®] SERIE

NICHE SPECIFICATIONS AND DIMENSIONS



TECHNICAL DATA	
Niche Width A (mm)	750
Unit Width B (mm)	737
Unit Width with lateral frames ${f C}$ (mm)	749

Electrical and Water connection

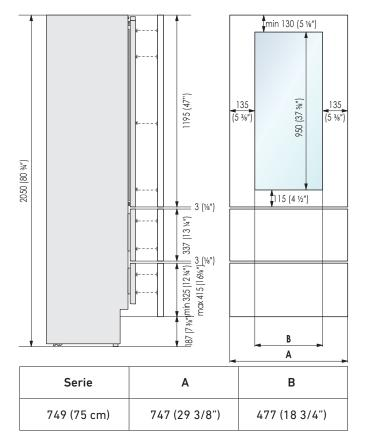


75 cm, DUAL COMPARTMENT WINE CELLAR, 0H Model BUILT-IN



INTEGRATED[®] SERIE

CUSTOM PANELS INFORMATION



Integrated Panel Recommendations

Panels with thickness ranging between 18 mm and 28 mm. Door panels with weight max of 23 kg and drawer panels with weight max of 11 kg. Provide installation of decorative panels during installation of the unit.



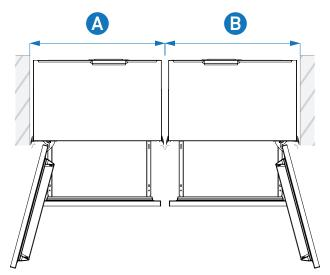
For installation specifications, please consult with Fhiaba. For optimum installation, we recommend using the actual product as the best guide.



75 cm, DUAL COMPARTMENT WINE CELLAR, 0H Model BUILT-IN INTEGRATED® SERIE

INSTALLATION INFORMATION

Niche dimensions for combined installation



			А		
	unit size	45	60	75	90
	45	90 cm	105 cm	120 cm	135 cm
В	60	105 cm	120 cm	135 cm	150 cm
	75	120 cm	135 cm	150 cm	165 cm
	90	135 cm	150 cm	165 cm	180 cm

ACCESSORIES

- Stainless steel sides panels
- Glass door
- Joining kit
- Stainless steel tubolar handless 30mm
- Stainless steel tubolar handless 18mm
- Stainless steel panels
- Stainless steel portal for freestanding
- Extra lenght anti-tipping kit
- Anticondensation kit
- Cleaning kit
- Active carbon filter
- FLD Fhiaba Link Device
- Front ventilation kit



For installation specifications, please consult with Fhiaba. For optimum installation, we recommend using the actual product as the best guide.

- 90° Door stop
- Push / pull opening
- Wine kit
- Cheese drawer
- Set of knives
- Prosciutteria kit
- Bottle trap
- Sigar drawer
- Beverage drawer
- Beverage shelf
- Beverage removable shelf

