### **S5990FW6** 60 cm, WINE CELLAR, 0FW Model BUILT-IN INTEGRATED® SERIE





#### FEATURES

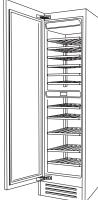
- Made in Italy.
- Aisi 304 stainless steel body.
- Stainless steel interior finish
- Antibacterial stainless steel interior.
- Provent ventilation system encourages uniform distribution of cold air in all fridge compartments by laterally circulation air.
- Equilance: dual movemenet patented hinge with self balancing movement ensures stability and resistance.
- Optiview: multi LED light array (top and side interior) provides brilliant illumination to the entire interior.
- Smart touch TFT display
- Acoustic and visual signals
- Total no frost 100% automatic system
- Isulated variavle speed compressors manteins precision temperature control with low vibration.
- Sabbath mode
- Front and rear adjustable feet up to 25 mm.
- Two indipendent climatic zone.
- Deep capacity within a standard depth is achieved by a side mounted evaporators, wich leaves grater interior space.
- Full range of models and configurations (45, 60, 75 and 90 cm). Can easily be combined and configured with other Fhiaba fridge, freezer, wine cellar models to fit your kitchen needs.
- Triple-pane, bronzed glass door guarantees maximun protection from harmful UV light rays.
- Soft close mechanisms on every oak wine rack.
- Humidity control

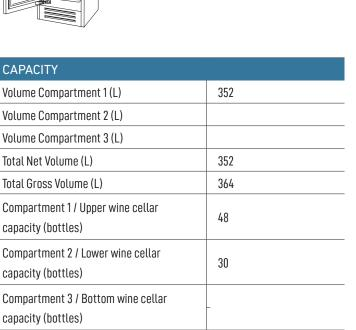


GENERAL PROPERTIES			
Reversible door	NO		
Equilance	YES		
SoftClosing Runner	NO		
Low vibration	YES		
Optieview (LED light spots)	YES		
Shelves	13		
Slide-out shelves	YES		
Type of shelves	WOOD		
Door Bins			
Fridge drawers type			
Fresco/LowTemp Drawers			
Bottom drawers			
Full Extension shelves 90° door opening	YES		
Full Extension drawers 90° door opening	NO		
Defrost Process	AUTOMATIC		
Ice maker with water filter	NO		
Door Open Alarms	YES		
Humidity control	YES		
Active carbon filter	YES		
Air filter control	NO		
Shopping Fridge	NO		
Shopping Freezer	NO		
Power Failure Function	YES		

60 cm, WINE CELLAR, 0FW Model BUILT-IN INTEGRATED® SERIE **PRODUCT DETAIL** 







TECHNICAL DETAILS		
Absorbed power (W)	175	
Total absorbed current (A)	1.2	
Voltage (V)	220-240V	
Frequency (Hz)	50-60 Hz	
Power Cord Length (mm)	2	
Plug Туре	Tipo F (Schuko) 16A IEC13	
Climatic class	SN/T	
Noise level (dB)	41	
Refrigerant (gas)	R600a	
Water connection / female attachment		

1D | 2M wine cellar D = door M = separate microclimates

EFFICIENCY	
New Energy Label class	G
Energy consumption (kWh/year)	169
DIMENSIONS & WEIGHT	
Height of the product (closed weels) (mm)	2050
Adjustable feet height (mm)	25
Width of the product (mm)	599
Depth of Product without handle (mm)	615
Wall cavity height (mm)	2064
Wall cavity width (mm)	600
Wall cavity depth (mm)	650
Net Weight (kg)	133
Gross Weight (kg)	153
TEMPERATURE RANGES	
Climatic compartments	2
Compartment 1 / Upper temperature (°C)	from 4 to 18
Compartment 2 / Middle temperature (°C)	from 4 to 18
Low temp zone	NO
Compartment 3 / Low temperature (°C)	
Dual zone	NO

## 60 cm, WINE CELLAR, 0FW Model



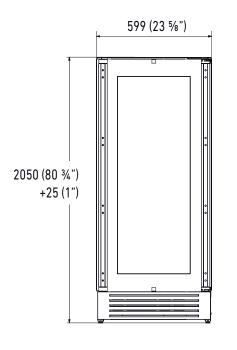
**BUILT-IN** 

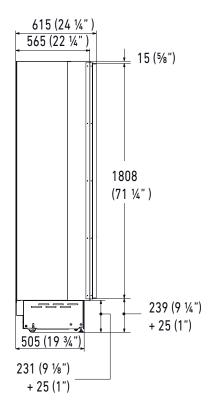
**INTEGRATED® SERIE** 

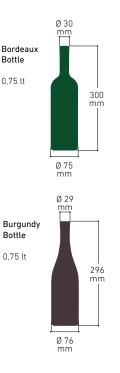
## **PRODUCT SPECIFICATIONS AND DIMENSIONS**

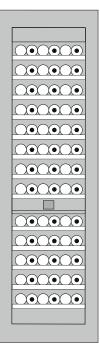


**SIDE VIEW** 

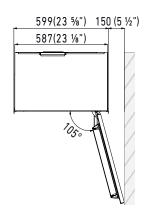




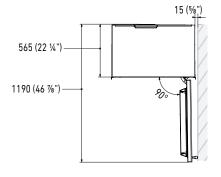




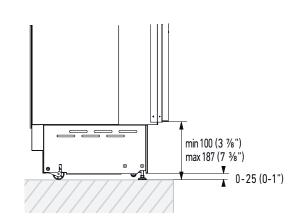
TOP VIEW, HINGE 105°

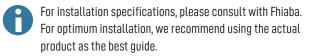


TOP VIEW, HINGE 90°



**PLINTH SIZE** 







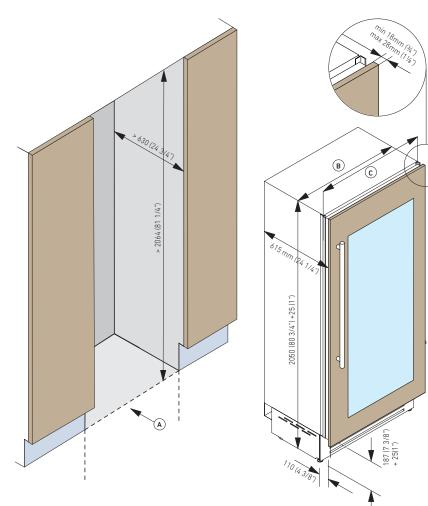
Based on the adjustment of the feet and the height of the panel from the floor, the customer defines the perforated plinth to be installed on the equipment.

60 cm, WINE CELLAR, 0FW Model

#### BUILT-IN

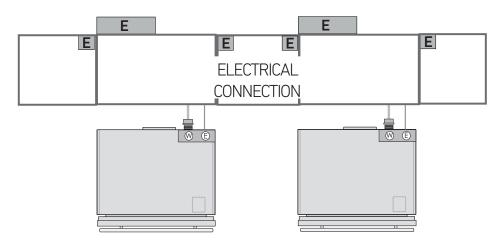
INTEGRATED® SERIE

## NICHE SPECIFICATIONS AND DIMENSIONS



TECHNICAL DATA	
Niche Width <b>A</b> (mm)	600
Unit Width <b>B</b> (mm)	587
Unit Width with lateral frames ${f C}$ (mm)	599

#### **Electrical and Water connection**



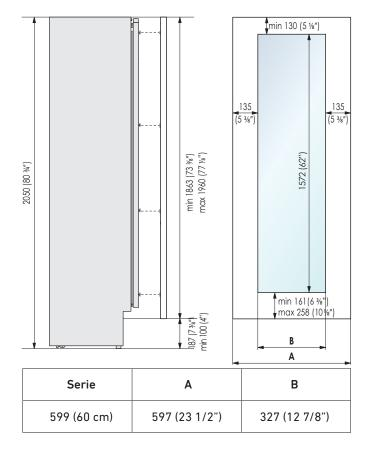


60 cm, WINE CELLAR, 0FW Model BUILT-IN



INTEGRATED<sup>®</sup> SERIE

**CUSTOM PANELS INFORMATION** 



#### Integrated Panel Recommendations

Panels with thickness ranging between 18 mm and 28 mm. Door panels with weight max of 34 kg and drawer panels with weight max of kg. Provide installation of decorative panels during installation of the unit.

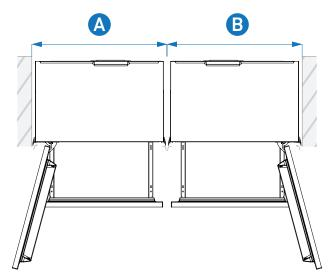


For installation specifications, please consult with Fhiaba. For optimum installation, we recommend using the actual product as the best guide.

60 cm, WINE CELLAR, 0FW Model BUILT-IN INTEGRATED® SERIE INSTALLATION INFORMATION

# Fhaba

#### Niche dimensions for combined installation



			А		
	unit size	45	60	75	90
	45	90 cm	105 cm	120 cm	135 cm
В	60	105 cm	120 cm	135 cm	150 cm
	75	120 cm	135 cm	150 cm	165 cm
	90	135 cm	150 cm	165 cm	180 cm

#### ACCESSORIES

- Stainless steel sides panels
- Glass door
- Joining kit
- Stainless steel tubolar handless 30mm
- Stainless steel tubolar handless 18mm
- Stainless steel panels
- Stainless steel portal for freestanding
- Extra lenght anti-tipping kit
- Anticondensation kit
- Cleaning kit
- Active carbon filter
- FLD Fhiaba Link Device
- Front ventilation kit
- 6

For installation specifications, please consult with Fhiaba. For optimum installation, we recommend using the actual product as the best guide.

- 90° Door stop
- Push / pull opening
- Wine kit
- Cheese drawer
- Set of knives
- Prosciutteria kit
- Bottle trap
- Sigar drawer
- Beverage drawer
- Beverage shelf
- Beverage removable shelf
- Chocolate kit

